**CDP SCORE REPORT - CLIMATE CHANGE 2023** 




The CDP Score Report allows companies to

#### **ZOLLNER ELEKTRONIK AG**

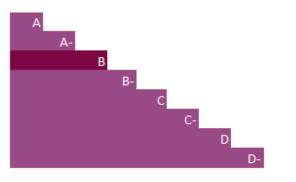
Region	Europe	understand their score and indicate which categories require attention to reach higher
		scoring levels. This enables companies to progress towards environmental stewardship
Country/Area	Germany	through benchmarking and comparison with peers, in order to continuously improve their
0		Climate Change governance. Investors will
Questionnaire	General	additionally receive a copy of the CDP Score Report upon request. For further feedback please
Activity Group	Electrical & electronic equipment	contact your account manager or your key CDP contact.

#### Your CDP score

В



UNDERSTANDING YOUR SCORE REPORT



ZOLLNER ELEKTRONIK AG received a B which is in the Management band. This is the same as the Europe regional average of B, and higher than the Electrical & electronic equipment sector average of C.

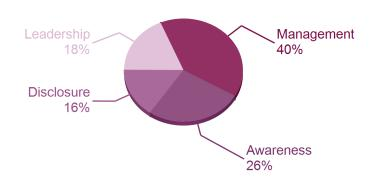
Leadership (A/A-): Implementing current best practices Management (B/B-): Taking coordinated action on climate issues Awareness (C/C-): Knowledge of impacts on, and of, climate issues

Disclosure (D/D-): Transparent about climate issues

### **ACTIVITY GROUP PERFORMANCE**

**Electrical & electronic equipment** 

Your company is amongst 40% of companies that reached Management level in your Activity Group.



A sample of A-list companies from your Activity Group:

ABB

Atea ASA

Canon Inc.

\*Please note that the peer group average scores are compiled with only investorrequested company scores CDP SCORE REPORT - CLIMATE CHANGE 2023

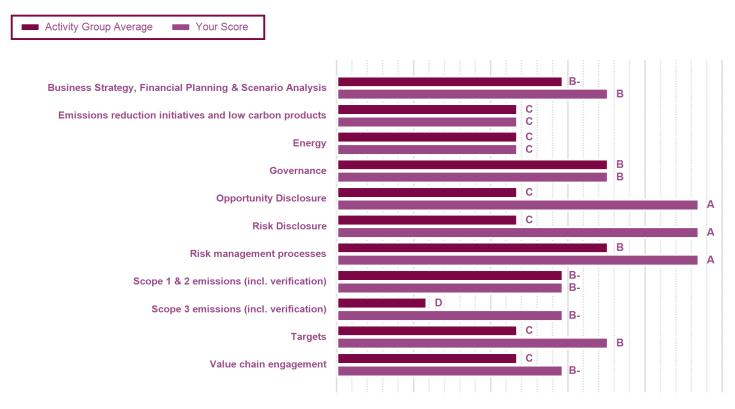
## **CATEGORY SCORES**



If a company scored a C or below, they will not have been scored for Management or Leadership points (the dark purple line represents this).

Please download the 'CDP Scoring Introduction' for more information.

# CATEGORY SCORES BENCHMARKING



Scenario analysis No, but we anticipate using qualitative and/or quantitative analysis in the next two years

Each category score in the bar chart represents the progression within each scoring level. Some categories have not been included for category score breakdown as either not enough questions feed into these categories to give a representative score or they are not scored at both Management and Leadership levels. Scoring categories are groupings of questions by topic. They are sub-groups of the 2023 questionnaire modules and are consistent across all sectors. Weighting applied to each category varies across sectors to highlight the areas most important to environmental stewardship in specific sectors.

To find out more about category weightings for each sector, please download the <u>'CDP Scoring Categories and Weighting'</u> documents.